

HP Laserjet 4100 Maintenance Kit Rollers & Parts Replacement

How to replace the rollers and parts in a mainenance kit for an HP Laserjet 4100. This should also work for an HP Laserjet 4000 & 4500.

Written By: James Finch




This document was generated on 2021-03-28 09:52:27 PM (MST).

INTRODUCTION

See this Device for reference manuals.


HP LaserJet 4100

Step 1 — Purchase Maintenance Kit if you are receiving a Paper Jam Error




Purchase Maintenance Kit for your Model

Step 2 — Review Maintenance Answer



- Follow this Question and Answer if you have the same issue or issues. <u>HP Laserjet 4100TN TRAY</u>
 1 LOAD [TYPE][SIZE] error LOAD TRAY 1 LETTER
- Note that the comment in the answer provides background into the Maintenance Kit used.

Step 3 — Review Maintenance Videos



 You can watch the videos noted in this Answer also as well as other YT videos regarding the Maintenance Kit: <u>Multiple Pages Picked Up From Manual Tray</u>

To reassemble your device, follow these instructions in reverse order.